

# TERRA

12V MINI PENDANTS

location **DRY** 

# **SPECIFICATIONS:**

### **DESCRIPTION**

Low voltage LED mini pendant with handcrafted clear glass and clear crystals.

#### **LAMPING**

**LED:** 3W replaceable 12V LED MR11, dimmable, 90+ CRI, 3000°K CCT, 300 lumens, 25,000 hours. Lamp included. Dimmable with ELV Dimmer (not included).

#### **DIFFUSER**

Shade shall be made of handcrafted glass in Clear decor. 8" Dia. x 7" H

#### **CORD**

Standard cord is 10' field-adjustable coaxial type with teflon jacket and decorative sleeve at the socketholder. Jacket tint coordinates with metal finish. Cords also available in 15' lengths.

#### STANDARD PENDANT (1XC, 1XT, X)

Mini pendant comes complete with either dome-style or flat-style canopy. See next page for multi light options with "X" prefix.

#### QUICK-CONNECT OPTION (XP, RXP)

Quick-Connect Jack is compatible with Besa Rail Adapter.

#### **METAL FINISH**

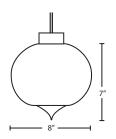
Glass retainer hardware, sleeve and Quick-Connect Jack and/or canopies are finished in either Black, Bronze or Satin Nickel.

# MOUNTING

Installs directly to a 4" octagonal ceiling box. Suitable for sloped ceilings.


#### LABELS

UL or ETL Listed. Suitable for Dry Locations (interior use only).





CLEAR CRYSTALS



#### For ordering information, see next page

All dimensions provided are nominal.
Allowance must be made for dimensional tolerance in handcrafted glasses.

**REV 9/24** 



#### **ORDERING:**

Multi liaht

Canopy

see options on right

X For Multi light

CONNECTION	- GLASS OPTIONS	-	LAMP OPTIONS	-	METAL FINISH	- OPTIONS	
Quick-Connect	TERRACL Clear Crystals		LED 3W LED	_	BK Black	L	15' cord
XP Jack Only					BR Bronze	277	277V
<b>RXP</b> Rail-Ready					SN Satin Nickel	DIM010	0-10V
							Dimming
Pendant Fixtures							
1VT Flat Canony							

#### Ex. 1XT-TERRACL-LED-SN

Terra LED Pendant, Clear Crystal Glass, Satin Nickel Finish

# **MULTIPORT CANOPY OPTIONS FOR CORD PENDANTS**

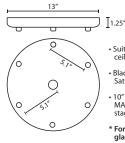
# T23X 3 LIGHT ROUND CANOPY T23XL 3 LIGHT LARGE ROUND CANOPY 1.25" 1.25"



- with staggered heights
- \* For larger diameter glasses, Skyhooks are required for spacing

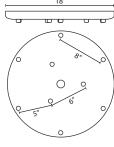


# T26X 6 LIGHT ROUND CANOPY



- Suitable for sloped ceilings
- Black, Bronze or Satin Nickel 10" Dia. shades
- MAX, with staggered heights
- \* For larger diameter glasses, Skyhooks are required for spacing

T29X 9 LIGHT ROUND CANOPY



- Suitable for sloped ceilings
- Black, Bronze or Satin Nickel
- 10" Dia. shades MAX, with staggered heights
- For larger diameter glasses, Skyhooks are required for spacing

# **QUICK-CONNECT OPTIONS:**

# **XP PENDANT ELEMENT ONLY**



- · Pendant Shade and Cord/Socket Set
- 10' Field-adjustable braided coaxial-type cord with a teflon jacket (clear or bronze tint coordinates with metal finish)
- Quick-Connect Jack provided
- Compatible with Besa Canonies and Bail Adapter
- · Black, Bronze or Satin Nickel metal finishes

#### RXP PENDANT + RAIL ADAPTER

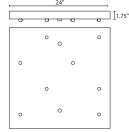


#### READY FOR RAIL

- Pendant Shade and Cord/Socket Set, plus Rail Adapter
- 10' Field-adjustable braided coaxial-type cord with a teflon jacket (clear or bronze tint coordinates with metal finish)
- Quick-Connect Jack provided
- Compatible with Besa Monorail System
- · Black, Bronze or Satin Nickel metal finishes

#### 24" · Suitable for sloped ceilings

T285 8 LIGHT SQUARE CANOPY



- Black, Bronze or Satin Nickel
- 20" Dia, shades MAX, with staggered heights
- \* For larger diameter glasses, Skyhooks are required for spacing

# **FIXED PENDANT OPTIONS:**

# **1XC** 1 LIGHT PENDANT, DOME CANOPY



#### NO CORD CUTTING REQUIRED

- Suitable for use on sloped ceilings
- 1x electronic 60W dimmable 120V transformer
- Installs to standard 4" octagonal junction box
- · Black, Bronze or Satin Nickel metal finishes

# T23V 3 LIGHT BAR CANOPY



- · Suitable for sloped ceilings
- Black, Bronze or Satin Nickel
- 20" Dia. shades MAX, with staggered heights
- \* For larger diameter glasses, Skyhooks are required for spacing

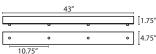
# **1XT** 1 LIGHT PENDANT, FLAT CANOPY



- Suitable for use on sloped ceilings
- 1x electronic 60W dimmable 120V transformer, fits partially in iunction box
- · Installs to standard 4" octagonal junction box
- · Black, Bronze or Satin Nickel metal finishes

# **T24V** 4 LIGHT BAR CANOPY

**T27V** 7 LIGHT BAR CANOPY

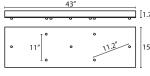


- Suitable for sloped ceilings
- · Black, Bronze or Satin Nickel
- 20" Dia. shades MAX, with staggered heights
- \* For larger diameter glasses, Skyhooks are required for spacing

# X 1 LIGHT PENDANT FOR MULTIPORT CANOPIES



- · Suitable for use on sloped ceilings
- 1x electronic 60W dimmable 120V transformer, fits partially in
- Installs to standard 4" octagonal junction box
- · Black, Bronze or Satin Nickel metal finishes



- Suitable for sloped ceilings
- · Black, Bronze or Satin Nickel
- 20" Dia. shades MAX, with staggered heights
- \* For larger diameter glasses, Skyhooks are required for spacing

#### **ADDITIONAL OPTIONS:**

#### 277V:

For 277V option, add an "277" to the end of the item number, i.e. 1XT-174352-SN-277.

#### 0-10V Dimmina:

For 0-10V Dimming option, add an "DIM010" to the end of the item number, i.e. 1XT-174352-SN-DIM010.

#### 15Ft. CORD LENGTH:

For longer 15' cord, add an "L" to the end of the item number, i.e. 1XT-174352-SNL.

#### **HOW TO ORDER A MULTILIGHT FIXTURE**

Order your canopy with the selected 12V multi light pendants (indicated by "X" prefix) for the complete fixture:

Example: 1x T23XL-LED-SN (3 Light Large Round LED Canopy)

**1x X-TERRACL-LED-SN** (Terra LED Pendant in Clear Crystals)

**1x X-TERRACL-LED-SN** (Terra LED Pendant in Clear Crystals)

**1x X-TERRACL-LED-SN** (Terra LED Pendant in Clear Crystals)