KIBA

12V MINI PENDANTS

location DRY

SPECIFICATIONS:

DESCRIPTION

The Kiba Mini Pendant is a transitional design composed of a transparent blue glass Bell, with an interesting bubble pattern blown randomly throughout the glass The pleasing play of light through each shade's bubble accents make for a striking affect, created by the concealed LED light source positioned at the top glass opening.

LAMPING

LED: 3W replaceable souce, dimmable, 85+ CRI, 3000°K CCT, 300 lumens, 30,000 hours. Lamp included. Dimmable with ELV Dimmer (not included).

Shade shall be handcrafted glass of various Bubble decors. 3.5" Dia. x 4.5" H

CORD

Standard cord is 10' field-adjustable coaxial type with teflon jacket and decorative sleeve at the socketholder. Jacket tint coordinates with metal finish. Cords also available in 15' lengths.

STANDARD PENDANT (1XC, 1XT, X)

Mini pendant comes complete with either dome-style or flat-style canopy. See next page for multi light options with "X" prefix.

QUICK-CONNECT OPTION (XP, RXP)

Quick-Connect Jack is compatible with Besa Rail Adapter.

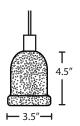
METAL FINISH

Glass retainer hardware, sleeve and Quick-Connect Jack and/or canopies are finished in either Black, Bronze or Satin Nickel.

MOUNTING

Installs directly to a 4" octagonal ceiling box. Suitable for sloped ceilings.

UL or ETL Listed. Suitable for Dry Locations (interior use only).





BL (BLUE BUBBLE) WITH BLACK FINISH & KIBAPL (PLUM BUBBLE)



Project Information:

For ordering information, see next page

All dimensions provided are nominal.
Allowance must be made for dimensional tolerance in handcrafted glasses.

REV 9/24



ORDERING:

CONNECTION	SHADE OPTIONS		- LAMP OPTIONS -	METAL FINISH -		OPTIONS	
Quick-Connect	KIBABL	Blue Bubble	LED 3W LED	BK	Black	L	15' cord
XP Jack Only	KIBACL	Clear Bubble		BR	Bronze	277	277V
RXP Rail-Ready	KIBALT	Latte Bubble		SN	Satin Nickel	DIM010	0-10V
	KIBAMS	Moss Bubble					Dimming
Pendant Fixtures	KIBAPL	Plum Bubble					_
1XC Dome Canopy 1XT Flat Canopy			Ex. 1XT-KIBAMS-SN				

Multi liaht

X For Multi light Canopy



see see right

Kiba Pendant, Moss Bubble Glass Shade, Satin Nickel Finish

QUICK-CONNECT OPTIONS: XP PENDANT ELEMENT ONLY



- · Pendant Shade and Cord/Socket Set
- 10' Field-adjustable braided coaxial-type cord with a teflon jacket (clear or bronze tint coordinates with metal finish)
- Quick-Connect Jack provided
- Compatible with Besa Canonies and Bail Adapter
- · Black, Bronze or Satin Nickel metal finishes

RXP PENDANT + RAIL ADAPTER



READY FOR RAIL

- Pendant Shade and Cord/Socket Set, plus Rail Adapter
- 10' Field-adjustable braided coaxial-type cord with a teflon jacket (clear or bronze tint coordinates with metal finish)
- Quick-Connect Jack provided
- Compatible with Besa Monorail System
- · Black, Bronze or Satin Nickel metal finishes

FIXED PENDANT OPTIONS:

1XC 1 LIGHT PENDANT, DOME CANOPY



NO CORD CUTTING REQUIRED

- Suitable for use on sloped ceilings
- 1x electronic 60W dimmable 120V transformer
- Installs to standard 4" octagonal junction box
- · Black, Bronze or Satin Nickel metal finishes

1XT 1 LIGHT PENDANT, FLAT CANOPY



- Suitable for use on sloped ceilings
- 1x electronic 60W dimmable 120V transformer, fits partially in iunction box
- · Installs to standard 4" octagonal junction box
- · Black, Bronze or Satin Nickel metal finishes

X 1 LIGHT PENDANT FOR MULTIPORT CANOPIES



- · Suitable for use on sloped ceilings
- 1x electronic 60W dimmable 120V transformer, fits partially in
- Installs to standard 4" octagonal junction box
- · Black, Bronze or Satin Nickel metal finishes

ADDITIONAL OPTIONS:

277V:

For 277V option, add an "277" to the end of the item number, i.e. 1XT-174352-SN-277.

0-10V Dimming:

For 0-10V Dimming option, add an "DIM010" to the end of the item number, i.e. 1XT-174352-SN-DIM010.

15Ft. CORD LENGTH:

For longer 15' cord, add an "L" to the end of the item number, i.e. 1XT-174352-SNL.

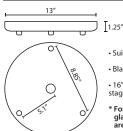
MULTIPORT CANOPY OPTIONS FOR CORD PENDANTS

T23X 3 LIGHT ROUND CANOPY



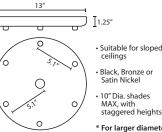
- Suitable for sloped ceilings
- Black, Bronze or Satin Nickel
- 10" Dia. shades MAX, with staggered heights
- * For larger diameter glasses, Skyhooks are required for spacing

T23XL 3 LIGHT LARGE ROUND CANOPY



- Suitable for sloped ceilings
- · Black, Bronze or Satin Nickel
- 16" Dia. shades MAX, with staggered heights
- * For larger diameter glasses, Skyhooks are required for spacing

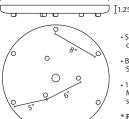
T29X 9 LIGHT ROUND CANOPY



T26X 6 LIGHT ROUND CANOPY


- Suitable for sloped ceilings
- Black, Bronze or Satin Nickel
- * For larger diameter glasses, Skyhooks are required for

spacing



- - Suitable for sloped ceilings Black, Bronze or Satin Nickel
 - 10" Dia. shades MAX, with staggered heights
 - For larger diameter glasses, Skyhooks are required for spacing

T285 8 LIGHT SQUARE CANOPY




- · Suitable for sloped ceilings
- Black, Bronze or Satin Nickel
- 20" Dia, shades MAX, with staggered heights
- * For larger diameter glasses, Skyhooks are required for spacing

T23V 3 LIGHT BAR CANOPY



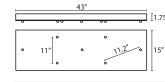
- · Suitable for sloped ceilings
- Black, Bronze or Satin Nickel
- 20" Dia. shades MAX, with staggered heights
- * For larger diameter glasses, Skyhooks are required for spacing

T24V 4 LIGHT BAR CANOPY



- Suitable for sloped ceilings
- · Black, Bronze or Satin Nickel
- 20" Dia. shades MAX, with staggered heights
- * For larger diameter glasses, Skyhooks are required for spacing

T27V 7 LIGHT BAR CANOPY



- Suitable for sloped ceilings
- · Black, Bronze or Satin Nickel
- 20" Dia. shades MAX, with staggered heights
- * For larger diameter glasses, Skyhooks are required for spacing

HOW TO ORDER A MULTILIGHT FIXTURE

Order your canopy with the selected 12V multi light pendants (indicated by "X" prefix) for the complete fixture:

Example: 1x T23XL-LED-SN (3 Light Large Round LED Canopy)

1x X-KIBABL-LED-SN (Kiba Pendant in Blue Bubble)

1x X-KIBAMS-LED-SN (Kiba Pendant in Moss Bubble)

1x X-KIBAMS-LED-SN (Kiba Pendant in Moss Bubble)