

# BLINK

**120V PENDANTS** 

location:

# **SPECIFICATIONS:**

## **DESCRIPTION**

Cord-hung pendant with closed-bottom cylinder European glass diffuser.

#### LAMPING

**Standard:** 60W Medium-based 120V, lamp not included. Dimmable with standard incandescent dimmer (not included).

**LED Filament:** 8W Replaceable LED Filament T-shape lamp, 120V, CL dimmable, 90+ CRI, 3000°K CCT, 800 lumens, 25,000 hours, lamp included.

# **DIFFUSER**

Shade shall be of glass in various decors. 4.375" Dia. x 8" H

# **SUSPENSION**

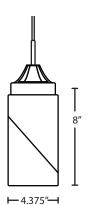
**Cord-hung:** 10' SVT-type cord, complete with 5" decorative sleeve at the socketholder. Jacket coordinates with metal finish. Plated stamped steel construction. Black, Bronze or Satin Nickel. See next page for mulit light options.

# **MOUNTING**

Installs directly to a 4" octagonal or round ceiling box. Suitable for sloped ceilings.

#### IARFIC

UL or ETL Listed. Suitable for Damp Locations (interior use only). Consult factory concerning lower wattage labeling for energy requirements.





CLEAR (BLINKCL) & TRANS. BLUE/CLEAR (BLINKBL)



# **Project Information:**

# For ordering information, see next page

All dimensions provided are nominal.

Allowance must be made for dimensional tolerance in handcrafted glasses.

**REV 6/24** 



## **ORDERING:**

CONNECTION	GLASS OPTIONS	- LAMP OPTIONS	- METAL FINISH -	OPTIONS
1JC 1 Lt. Dome	BLINKBL Trans. Blue/Clear	(blank) 60W T10	BK Black	<b>L</b> 15' cord
<b>1JT</b> 1 Lt. Flat	BLINKCL Clear	<b>EDIL</b> 8W LED	BR Bronze	LW Low
	BLINKSM Trans. Smoke/Clea	r Filament	SN Satin Nickel	wattage
Multi light Cord Fixture				labeling
I. Front Model Probe				

# J For Multi light Canopy



see page. 11

# Ex. 1JT-BLINKBL-SN

Blink Pendant, Trans. Blue/Clear Shade, Satin Nickel Finish, Flat Canopy

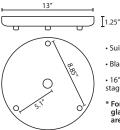
# **MULTIPORT CANOPY OPTIONS FOR CORD PENDANTS**

## T33X 3 LIGHT ROUND CANOPY



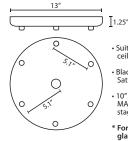
- Suitable for sloped ceilings
- · Black, Bronze or Satin Nickel
- 10" Dia. shades MAX, with staggered heights
- \* For larger diameter glasses, Stemhooks are required for spacing

# T33XL 3 LIGHT LARGE ROUND CANOPY



- Suitable for sloped ceilings
- Black, Bronze or Satin Nickel
- 16" Dia. shades MAX, with staggered heights
- For larger diameter glasses, Stemhooks are required for spacing

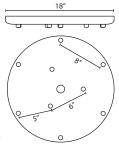
## T36X 6 LIGHT ROUND CANOPY



- Suitable for sloped ceilings
- Black, Bronze or Satin Nickel
- 10" Dia. shades MAX, with staggered heights
- \* For larger diameter glasses, Stemhooks are required for spacing

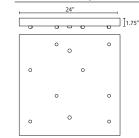
☐ T1.75<sup>a</sup>

# T39X 9 LIGHT ROUND CANOPY



- Suitable for sloped ceilings
- Black, Bronze or Satin Nickel
- 10" Dia. shades MAX, with staggered heights
- For larger diameter glasses, Stemhooks are required for spacing

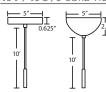
# T38X 8 LIGHT SQUARE CANOPY



- · Suitable for sloped ceilings
- Black, Bronze or Satin Nickel
- 20" Dia. shades MAX, with staggered heights
- \* For larger diameter glasses, Stemhooks are required for spacing

# **PENDANT OPTIONS:**

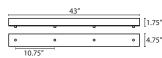
# 1JT / 1JC / J CORD-HUNG PENDANT



- Flat (1JT) or Dome (1JC) Canopy styles. Dome style allows adjustment without cutting cord.
- "J" option is pendant less canopy for multiport canopy (options to the right)
- Suitable for sloped ceilings
- · Cord: 10' SVT, 5" sleeve at socketholder
- Also available in 15'
- · Black. Bronze or Satin Nickel
- · Cord Sleeves are available in 18" lengths

# T34V 4 LIGHT BAR CANOPY

T33V 3 LIGHT BAR CANOPY



- Suitable for sloped ceilings
- · Black, Bronze or Satin Nickel
- · 20" Dia. shades MAX, with staggered heights
- \* For larger diameter glasses, Stemhooks are required for spacing
- Suitable for sloped ceilings
- · Black, Bronze or Satin Nickel
- 20" Dia. shades MAX, with staggered heights
- \* For larger diameter glasses, Stemhooks are required for spacing

## **ACCESSORIES:** T37V 7 LIGHT BAR CANOPY

# LONGER CORD LENGTHS: Longer cord length of 15' available. Add an "L" to the end of the item

number, i.e. 1JC-169707-SN-L. **LOW WATTAGE LABELING:** 

Incandescent fixture supplied with 16

watt relamp label. Add an "LW" to the end of the item number, i.e. 1JC-169707-SN-LW.

# CORD SLEEVES:

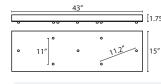
If concealing the cord is desired on a Cord-hung Pendant, order our 0.25" dia. metal sleeves. Each sleeve is 18" long and may be field cut.

T118-BK Black T118-BR Bronze T118-SN Satin Nickel

# **STEMHOOKS:**

Suspension hooks allow cord drops to be placed wherever desired. Suitable for sloped ceilings or for greater multilight spacing

T103BK Black T103BR Bronze T103SN Satin Nickel



- Suitable for sloped ceilings
- · Black, Bronze or Satin Nickel
- 20" Dia. shades MAX, with staggered heights
- \* For larger diameter glasses, Stemhooks are required for spacing

# **HOW TO ORDER A MULTILIGHT FIXTURE**

Order your canopy with the selected 120V multi light pendants (indicated by "B" or "J" prefix) for the complete fixture:

Example: 1x T33X-SN (3 Light Round Canopy)

1x J-BLINKCL-SN (Blink Pendant in Clear)

**1x J-BLINKBL-SN** (Blink Pendant in Trans. Blue/Clear)

1x J-BLINKSM-SN (Blink Pendant in Trans. Smoke/Clear)